

VICENS

Light rail, Commuter rail, See Tracks Think Train Railroad, Look, Listen, Crossing, Crossbuck, Subway, Streetcar,







UTMCRMOE RLAI _

GLHIT IRLA

RSCATETER

BAWYUS

KSOCRSUCB

RISGNOSC

SELNTI

OOKL


OLARRADI



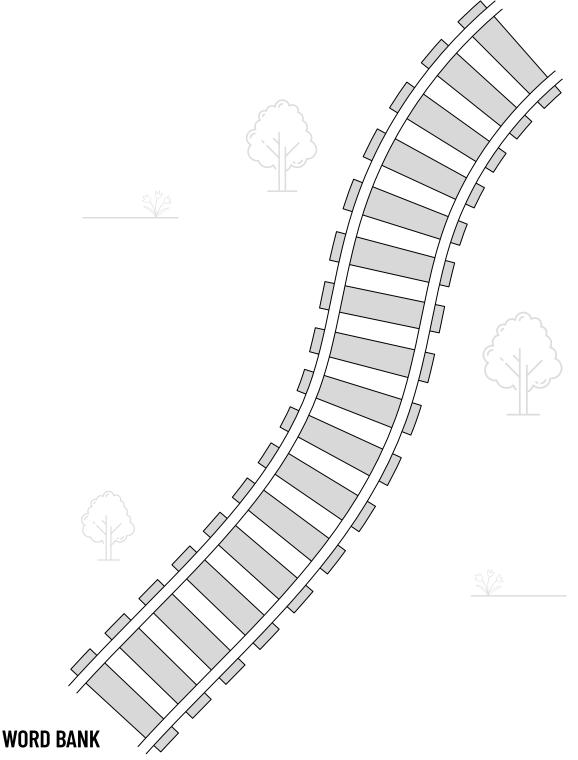









Draw the things you see on your train journey.



Train - Warning sign - Crossbuck - Flashing lights - Train station - Multiple Track Sign - Car - Bicycle - ...




FILL IN THE BLANKS

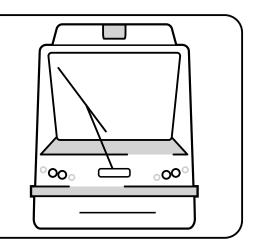


- 1. Mind the _____ between the platform and the train.
- 2. Stay _____ around railroad tracks.
- 3. Remember to cross train tracks ______ at designated pedestrian or roadway crossings.
- 4. Never _____ on tracks; it's illegal trespass and highly dangerous.
- 5. Trains can transport either people and ______.
- 6. Always stand behind the _____ colored line at station platforms.
- 7. Pay attention to all _____ at the station.
- 8. _____ run in the middle of the street and share the road with cars.
- 9. Trains can run on _____ track at ____ time.
- 10. Trains are _____ than their tracks.

1. Gap 2. Alert 3. Only 4. Walk 5. Freight 6. Bumpy 7. Announcements 8. Streetcars 9. Any, Any 10. Wider

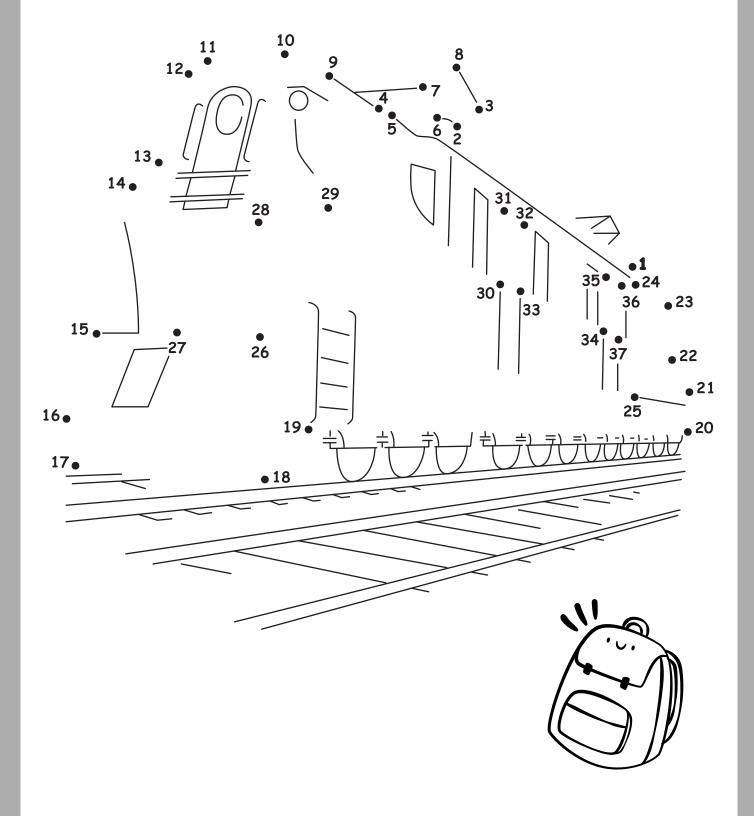
VANSWERS







CONNECT THE DOTS









OPERATION LIFES AVER®





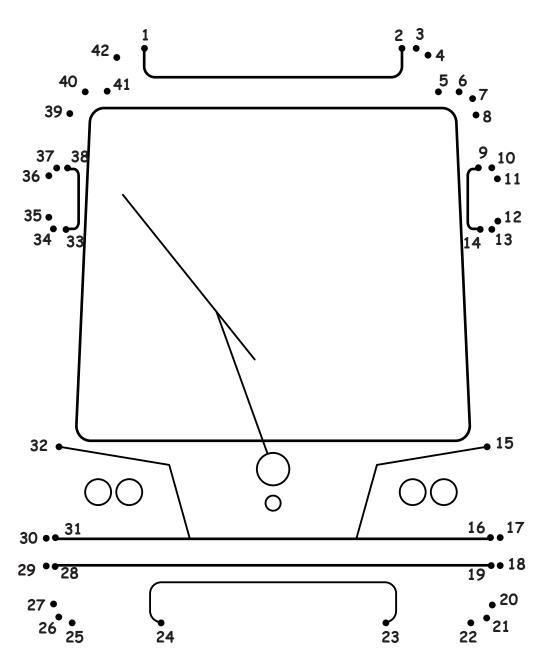



OPERATION LIFESAVER®
Rail Safety Education



CONNECT THE DOTS

Connect the dots to create a Streetcar.





"Streetcars travel on tracks that are part of the roads. They can also be called trams or trolleys. While trains often have multiple cars attached to each other, streetcars usually travel one car at a time and use electricity to work."





COLOR THE TRAINS YOU SEE BELOW.

Only trains belong on TRACKS

